ANTARIO

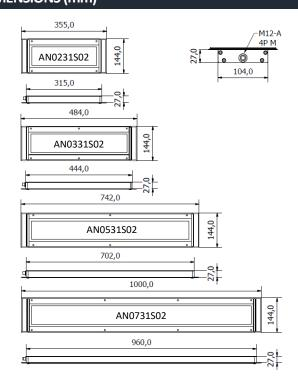




State-of-the art LED technology inside a robust aluminum housing. Machine Tool Debris and liquidproof structure. Resistant at vibrations. Lighting system particularly suitable for industrial applications, automation processes, medium and large size CNC machines. Front tempered diffusing glass 4mm thickness IK06 impact tested.

- Structure entirely made of aluminum
- Depth 27 mm
- 4 sizes from 13.98 in/(355mm) to 39.37 in/(1000 mm) in length
- Recessed mount
- Vibration-resistant up to 55Hz
- 4 mm thick, IK06 impact-resistant, tempered front glass
- IP67 Protection Index
- Suitable for wet locations
- Operating temperature from -20° to + 45° C
- 120° diffused light beam angle
- LED lifespan (L 70) > 60 000 h
- Light color 6500 K CRI 80
- Power Supply 24 VDC via M12 connector
- Class III IEC

DIMENSIONS (mm)



MECHANICAL FEATURES					
Model	AN0231S02	AN0331S02	AN0721S02		
Casing Material	Extruded aluminum				
Side Enclosers	Extruded aluminum				
Surface Treatment	Standard: 10 microns of natural aluminum solution oxidation				
Front Glass	Extra clear transparent tempered 4 mm thick glass				
Weight	~ 1,40 kg	~ 2,10 kg		~ 4,30 kg	
Protection Index	IP67				
Impact Resistance	1.00 N m/s				
Operating Temperature	-20 °C to + 45 °C				
Installation	N° 4 M5 screws	N° 6 M5 screws N° 6 M5 screws N° 8 M5		N° 8 M5 screws	

ELECTRICAL FEATURES					
Model	AN0231S02	AN0331S02	AN0531S02	AN0721S02	
Power usage	26,5 W	40 W 66,5 W		93 W	
Power Supply	22 ÷ 36 Vdc				
Device Power Protection	Full protection against reverse polarity				
Electrical Connection	M12 connector	M12 connector	M12 connector	M12 connector	
Insulation Class	Class III (SELV)				

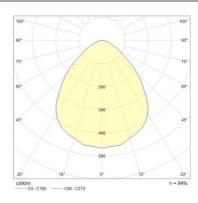
Efficiency Class A/A+/A+++ (Integrated LED module) compliant with UE Law No. 874/2012

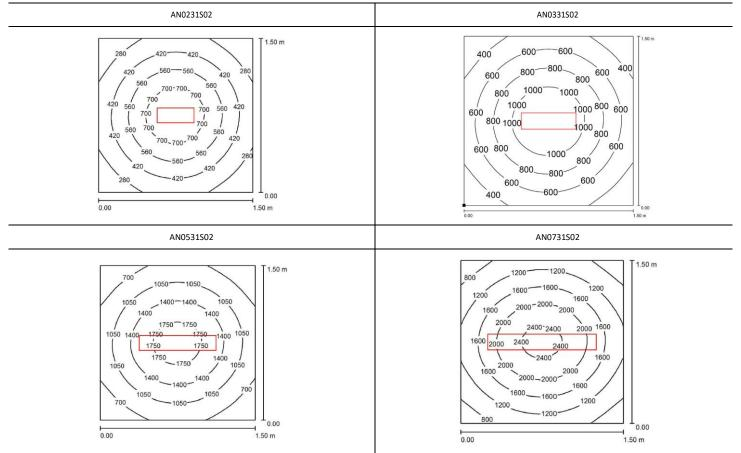
CONNECTION with M12-4P Male A Coding				
Male	Female	Pin	Connection	
		1	+ 24 Vdc	
2-5	1 200-2	2	Not Connected	
3	4 000	3	0 Vdc	
		4	Not Connected	

OPTICAL FEATURES							
Model	N° and Type of LEDs	LED Lifespan	Light Color	CRI	Light Beam Angle	Luminous Flux	Efficiency
AN0231S02	70 Mid Power LED	60.000 L70*	6500 K	80	120°	2400 lm	91 lm/W
AN0331S02	105 Mid Power LED	60.000 L70*	6500 K	80	120°	3600 lm	90 lm/W
AN0531S02	175 Mid Power LED	60.000 L70*	6500 K	80	120°	6150 lm	92 lm/W
AN0731S02	245 Mid Power LED	60.000 L70*	6500 K	80	120°	8300 lm	89 lm/W

 $^{^{}st}$ Flow beam reduced by less than 30% after 60.000 hours

120° Flow beam





Distance graphic: 1m

ORDER CODES		
Model	Description	
AN0231S02	Antario 355mm 26.5w 24vdc M12-A Cod.	
AN0331S02	Antario 484mm 40w 24vdc M12-A Cod.	
AN0531S02	Antario 742mm 66.5w 24vdc M12-A Cod.	
AN0731S02	Antario 1000mm 93w 24vdc M12-A Cod.	